

# Measuring of Creep Cement Paste CEM II

Pavel Padevět,<sup>1</sup> Petr Bittnar<sup>2</sup>

**Abstract:** Cement paste is basic part of the concrete. Material properties of cement paste determine of the properties of concrete and concrete structures. Is important know these properties for input parameters of the modeling of construction. Paper is focused on determine material properties of cement paste (compression strength, Modulus of elasticity) and creep. Tests were focused for the pastes made from Portland cement CEM II and water, whose water-cement ratio was 0.3; 0.4 and 0.5. Tested specimens for measurement of creep were waterlogged and dried. Shrinkage of cement specimens was measured too. After finalization of the measuring were specimens used for compression tests and Modulus of elasticity was measured. History of creep, material properties, history of specimens are inputs for simulation by finite element method.

Keywords: Cement Paste, Shrinkage, Creep of Cement Paste, Concrete specimen

# 1. Introduction

Design of building structures depend at material properties of the constructions. The properties of building materials are influenced by many parameters like a material properties, structural strength, environmental condition etc. The building constructions from concrete are influenced its material parameters, but for the design of the large concrete constructions is indispensable creep influence. Engineering construction, like a containment of the nuclear of the power plant, basement slab, the concrete basin can fail to the rise of shrinkage cracks. Understanding of the reason the cracks origin is the first step for a prevent inception of that effect. That means, is important don't underestimate of the rise cracks factors like a physical and chemist reasons. Physical reason of the origin of the concrete [1] is influenced by loss of the physical bounded water, by change of the porous pressure. Chemical reason of concrete creep is the origin the shrinkage incurred by chemical volume changes and by self desiccation.

Second step for prevent of the rise of the creep cracks is knowledge how can be measurement of the concrete creep. If is possible measure the creep, then is possible adapt procedure in the design of the concrete structures. Design of concrete structure is primarily influenced by suitable choice of the reinforcement of structure.

<sup>&</sup>lt;sup>1</sup> Ing. Pavel Padevět, Ph.D.; CTU in Prague, Faculty of Civil Engineering; Thákurova 7, 166 29 Prague 6, Czech Republic; pavel. padevet@fsv.cvut.cz

<sup>&</sup>lt;sup>2</sup> Ing. Petr Bittnar; CTU in Prague, Faculty of Civil Engineering; Thákurova 7, 166 29, Prague 6, Czech Republic; petr.bittnar@fsv.cvut.cz

Experimentální analýza napětí 2010, Petr Šmíd, Pavel Horváth, Miroslav Hrabovský, eds., May 31 - June 3 2010, Velké Losiny, Czech Republic (Palacky University, Olomouc; Olomouc; 2010).

Quantity, placing and orientation of the reinforcement [2] can restrict or stop of the creep of concrete. Reinforcement in concrete structure may be chosen like a classic reinforcement in the reinforced concrete structure, secondary reinforcement like a steel fibrous concrete and finally by plastic or carbon fibrous concrete. Steel fibrous concrete is mostly applicable in floor concrete structure or basement structures. In these constructions is inaccessible inception of the creep cracks, frequently.

Within used reinforced concrete is possible creep of the concrete influence namely by suitable selection of the component part of concrete mixture and by its suitable design. Concrete is mixture by cement, water, aggregate and admixtures. Aggregate is stabilizing part in concrete mixture. In the most cases is not aggregate absorptive and its volume changes are a negligible. Our focus can be fixed for the cement – water mixture.

Cracks incurred by creep in the construction can be reason for inapplicableness. Cement paste, aggregates and water are basic components of the concrete. Cement and water create component part – cement paste that is bonding agent for aggregates. Cement paste is product of the mixture cement and water, eventually admixtures. By suitable selection of the quantity of cement and water is possible creep of concrete decidedly decrease.

For the mathematical simulations of the concrete creep are important material properties of cement paste. Strength of cement paste and Modulus of elasticity are basic material properties for simulations. Strengths of cement pastes are tested in compression tests in the MTS Alliance RT 30 equipment. Modulus of Elasticity is tested in MTS equipment too.

Other properties for simulations of the concrete creep are: mass, specific humidity of specimens and curves of the creep of cement paste, strength of cement paste, cement content, water/cement ratio, aggregate/cement ratio, geometry of specimen, Poisson's ratio, history of the loading. Mass is calculated from specimen's volume and its weight. Specific humidity [3] is calculated from volume of specimen and a change of weight the specimen.Curves of creep and shrinkage are measured by lever mechanisms. Strength of cement paste is determined from compression tests of the cement paste specimens.

# 2. Specimens

For the creep tests and compression tests was used one type of specimens. Cylindrical specimens were made into the plastic moulds. Their length was 10cm. Lengths of specimens for creep tests were 70mm. After the process hardening cement paste were specimens cut from length 10cm to 7cm. Diameter of all specimens was 10mm.

In this paper are presented results of testing of specimens that was made from Portland cement. First series of specimens was made from Portland cement CEM II 32,5R with water cement ratio 0.5. Water cement ratio (w/c) is the weight proportion of the water and cement. Second series of specimens was made from Portland cement with w/c = 0.4. Third series was made from Portland cement and water too,

but with w/c ratio 0.3. Cement mixture was sufficiently liquid (w/c = 0.5) and was it possible pour to moulds.

# 3. Testing equipment

Measuring of the material properties was realized in the MTS Alliance RT 30 testing machine. By MTS Alliance were tested: strength and Modulus of elasticity. By continuous loading were measured parameters of material and was possible acquire the stress-strain diagram of the cement paste specimen. Lever mechanism is equipment for measuring of creep of cement paste.

Specimens were loaded by constant loads. Sizes of the load depend on the weight of plumb and location of plumb at the lever. For used specimens were applied loads approximately from 740N to 760N. In the case measurement of shrinkage at the specimens, load 76N was applied. Applied load on each specimen was constant for whole period of the loading.

Specimens were firstly placed into the lever mechanism, and after then was system loaded by plumb. Measuring the deformation was start when specimen was placed into the lever mechanism. Period of measure was from 25 to 28 day.

# 4. Compression tests

Cylindrical specimens were tested in compression tests, after creep test finishing. In the group were three sets of specimens tested (Table 1). First set was prepared from cement and water with w/c = 0.3 and included 4 specimens. Average strength of specimens was 111,92MPa. Third specimen was cut out because its strength was much lower of the other specimens.

Second set of the specimen was prepared with w/c = 0.4. Average strength of specimens was 98,14MPa. 4<sup>th</sup> specimen was cut out because its strength was lower of the other specimens.

Third set included 4 specimens and their average strength was 50,82MPa. Specimen no. 1 and 3 had strength much lower and higher to other specimen of the set.

Specimen No.	w/c 0.3	w/c 0.4	w/c 0.5
1	90.658	102.585	29.538
2	119.185	100.674	48.705
3	60.009	91.180	73.893
4	12.930	28.092	51.166

Table 1. Compression strength of specimen of cement paste from CEM II (MPa)

## 5. Modulus of elasticity

Modulus of elasticity is one of important parameters for the simulation of creep tests. Its value is defined like a relation between stress and strain. Value of stress is at 30% of the strength of specimens. Line between start and value of stress at 30% of stress define Modulus of elasticity. Higher value of the Modulus is corresponding with more brittle material. Measurement is realized on the small specimens by one extensometer with measuring length 25mm.

In the table 2 are noted value of Modulus of elasticity for specimens made by use cement CEM II. Average value for w/c ratio 0.3 was 55.536GPa. For the cement paste made with w/c ratio 0.4 was average value of the Modulus of elasticity 25.313GPa. Last group of specimens made with w/c ratio 0.5 achieve the value of Modulus of elasticity 26.000GPa. W/c ratio 0.5 was highest value for  $3^{rd}$  specimen. The same specimen had highest value of strength for w/c 0.5. If is specimen No.3 shift off, then average level of Modulus of elasticity is 21.731GPa. After this is possible observe decreasing of Modulus of elasticity with increasing content water in cement paste.

Specimen No.	w/c 0.3	w/c 0.4	w/c 0.5
1	49.215	27.802	19.317
2	61.663	21.846	25.058
3	64.071	26.663	73.893
4	47.196	24.941	20.820

Table 2. Modulus of elasticity of specimen of cement paste from CEM II (GPa)

#### 6. Creep tests

Before testing material properties in compression tests were specimens tested into the lever mechanisms for achieve results of creep. In the any series were tested 2 specimens loaded by load 740N with condition – water saturated specimen. Specimen – water dried was tested in each series, too. At least cement paste shrinkage was measured, too. Durations of the measure were from 27 to 30 day.

Next pictures (Fig.1, 2 and 3) include graphs evolution of deformation in time. In the all sets the first 2 graphs include data of the water saturated specimen, one graph of water dried specimen and one graph of the shrinkage.

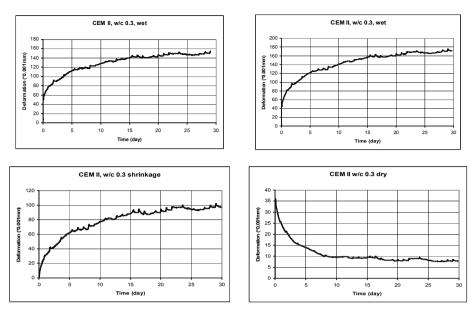


Fig. 1. Creep of specimens from cement paste w/c 0.3 (CEM II).

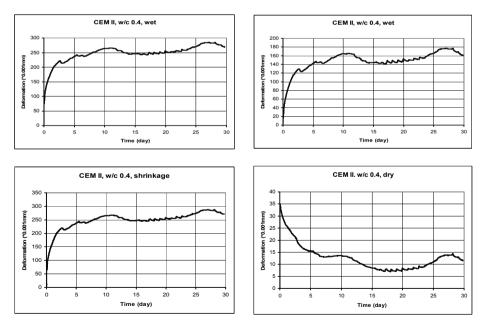


Fig. 2. Creep of specimens from cement paste w/c 0.4 (CEM II).

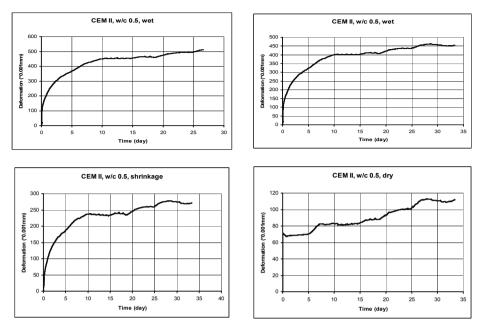


Fig. 3. Creep of specimens from cement paste w/c 0.5 (CEM II).

#### 7. Results

In the table 3 are summarized results from creep tests of the cement pastes specimens. Values in rows pertains to series 0.3; 0.4 and 0.5 of the CEM II. Data in the first and second columns are deformations of water saturated specimens, third column is characterized by deformation of the water dried specimens. Data in the fourth column appertain to the shrinkage of cement paste. Deformation of the dried specimen is lower to deformation water saturated specimens. Shrinkage of cement paste specimen with w/c 0.3 is only  $84\mu m$ .

Specimen	1	2	3	4
w/c 0.3 Cem II	100	100	26	84
w/c 0.4 Cem II	193	132	28	189
w/c 0,5 Cem II	386	335	30	223

Table 2. Values of creep and shrinkage after 25 day

In the second series (w/c 0.4) were result of measure "wet" creep (creep of the water saturated specimen) different. Values of the wet creep were 193 and 132  $\mu$ m. Value of the creep of the water dried specimen was 28  $\mu$ m. Shrinkage of cement paste was little bit higher 189  $\mu$ m.

Third series (w/c 0.5) is characterized by next results: Deformation of the wet specimens was between 386 and 335  $\mu$ m. Deformation of the dried specimen was 30 $\mu$ m. Finally, shrinkage of specimen was 223  $\mu$ m.

## 8. Conclusion

The paper compares results material properties from compression tests and from measuring of creep. Third series CEM II was compression strength the lowest (50.82MPa). In the making cement paste with w/c ratio 0.5 is some content of water separated from cement gel. Whereas, in the making cement paste with w/c 0.3 is possible observe insufficient content of the water for treatment.

According with results of the compression tests are lowest (best) deformations from creep tests for w/c 0.3. If content of water in cement gel is increasing, deformation water saturated specimens in creep test is increased, too.

For cement paste made by CEM II is possible observe decreasing trend for compression strength and Modulus of elasticity.

## Acknowledgement

This work has been supported by GACR under No. 103/08/1492 Virtual tests of the creep of the concrete.

## References

- Padevět P. and Bittnar P., "Creep of Cement Paste With w/c Ratio 0.5," in 47<sup>th</sup> International Scientific Conference EAN 2009, Marvalová B., Petríková I., Čapek L., eds., Sychrov, June 2009 (Technical University of Liberec, Liberec, 2009), pp. 183-187. ISBN 978-80-7372-483-2.
- [2] Plachy T. and Polak M., "Fatique Damage Identification on Concrete Structures Using Modal Analysis," in 3rd WSEAS International Conference on APPLIED and THEORETICAL MECHANICS, Benra F.-K. et al., eds., Tenerife, December 2007 (World Scientific and Engineering Society Press, Athens, 2007), pp. 191-196. ISBN 978-960-6766-19-0.
- [3] Tesárek P., Drchalová J., Kolísko J., Rovnaníková P. and Černý R., "Flue gas desulfurization gypsum: Study of basic mechanical, hydric and thermal properties," *Construction and Building Materials*, 21(7), pp. 1500-1509 (2007). ISSN 0950 – 0618.